


# TOURNAMENT INDOOR ASSOCIATION

## COLOR GUARD RECAP



Host HIGHLAND REGIONAL

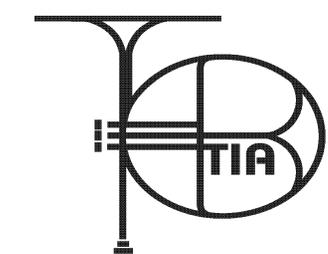
Date: 4/21/2012

Chapter: 1

		UNIT	HYPE CADETS														
		code	ICG		HYPE JV		ESSENCE WINTERGUARD		CO-MOTION A		CO-MOTION OPEN						
<b>EQUIPMENT</b> Judge	Vocabulary				67		59		65		87						
	Excellence				122		98		113		83						
	<b>TOTAL</b>				<b>18.9</b>		<b>15.7</b>		<b>17.8</b>		<b>17.0</b>						
<b>MOVEMENT</b> Judge	Vocabulary				60		42		63		86						
	Excellence				103		72		110		84						
	<b>TOTAL</b>				<b>16.3</b>		<b>11.4</b>		<b>17.3</b>		<b>17.0</b>						
<b>ENSEMBLE</b> Judge	Composition				87		75		86		89						
	Excellence				84		68		83		84						
	<b>TOTAL</b>				<b>17.1</b>		<b>14.3</b>		<b>16.9</b>		<b>17.3</b>						
<b>GENERAL EFFECT</b> Judge	Repertoire				85		78		86		85						
	Performance				82		74		85		83						
	<b>TOTAL</b>				<b>16.7</b>		<b>15.2</b>		<b>17.1</b>		<b>16.8</b>						
<b>GENERAL EFFECT</b> Judge	Repertoire				89		77		87		89						
	Performance				86		74		85		86						
	<b>TOTAL</b>				<b>17.5</b>		<b>15.1</b>		<b>17.2</b>		<b>17.5</b>						
Chief Judge	<b>SUB- TOTAL</b>				<b>86.5</b>		<b>71.7</b>		<b>86.3</b>		<b>85.6</b>						
Show Coordinator	LESS PENALTIES				0.0		0.0		0.0		0.0						
Tabulator	<b>FINAL SCORE</b>		<b>0.0</b>		<b>86.5</b>	<b>0.0</b>	<b>71.7</b>		<b>86.3</b>	<b>0.0</b>	<b>85.6</b>	<b>0.0</b>	<b>0.0</b>	<b>0.0</b>	<b>0.0</b>	<b>0.0</b>	<b>0.0</b>
	<b>PLACEMENT</b>	<b>SUP</b>			<b>1</b>		<b>1</b>		<b>EXH</b>		<b>1</b>						

# TOURNAMENT INDOOR ASSOCIATION

## COLOR GUARD RECAP




Host HIGHLAND REGIONAL

Date: 4/21/2012

Chapter: 1

		UNIT	JACKSON LIBERTY MS	GATEWAY REGIONAL MS		JACKSON LIBERTY	DEPTFORD	CLEARVIEW REGIONAL	EASTERN REGIONAL	APOQUINIMINK		PRISM WINTERGUARD		SOUTHERN REGIONAL BLACK	PEMBERTON		AMP		GATEWAY REGIONAL
		code	SMG	SMG		SNG	SNG	SNG	SNG	SNG		ING		SIG	SIG		IIG		SAG
<b>EQUIPMENT</b> Judge	Vocabulary		46	49		51	56	54	65	63		50		53	50		60		59
	Excellence		82	84		90	104	96	118	119		90		94	89		100		100
	<b>TOTAL</b>		<b>12.8</b>	<b>13.3</b>		<b>14.1</b>	<b>16.0</b>	<b>15.0</b>	<b>18.3</b>	<b>18.2</b>		<b>14.0</b>		<b>14.7</b>	<b>13.9</b>		<b>16.0</b>		<b>15.9</b>
<b>MOVEMENT</b> Judge	Vocabulary		48	51		50	53	48	60	56		49		55	48		56		51
	Excellence		82	89		85	88	82	104	99		84		106	79		96		106
	<b>TOTAL</b>		<b>13.0</b>	<b>14.0</b>		<b>13.5</b>	<b>14.1</b>	<b>13.0</b>	<b>16.4</b>	<b>15.5</b>		<b>13.3</b>		<b>16.1</b>	<b>12.7</b>		<b>15.2</b>		<b>15.7</b>
<b>ENSEMBLE</b> Judge	Composition		68	76		74	76	73	82	79		72		81	70		77		83
	Excellence		65	72		72	74	70	80	76		70		81	73		75		80
	<b>TOTAL</b>		<b>13.3</b>	<b>14.8</b>		<b>14.6</b>	<b>15.0</b>	<b>14.3</b>	<b>16.2</b>	<b>15.5</b>		<b>14.2</b>		<b>16.2</b>	<b>14.3</b>		<b>15.2</b>		<b>16.3</b>
<b>GENERAL EFFECT</b> Judge	Repertoire		63	71		74	79	72	77	76		69		81	76		82		83
	Performance		61	69		71	76	69	75	72		65		77	71		80		80
	<b>TOTAL</b>		<b>12.4</b>	<b>14.0</b>		<b>14.5</b>	<b>15.5</b>	<b>14.1</b>	<b>15.2</b>	<b>14.8</b>		<b>13.4</b>		<b>15.8</b>	<b>14.7</b>		<b>16.2</b>		<b>16.3</b>
<b>GENERAL EFFECT</b> Judge	Repertoire		68	75		73	77	76	87	85		75		81	75		85		84
	Performance		62	70		70	74	76	85	82		72		77	73		83		82
	<b>TOTAL</b>		<b>13.0</b>	<b>14.5</b>		<b>14.3</b>	<b>15.1</b>	<b>15.2</b>	<b>17.2</b>	<b>16.7</b>		<b>14.7</b>		<b>15.8</b>	<b>14.8</b>		<b>16.8</b>		<b>16.6</b>
Chief Judge	<b>SUB- TOTAL</b>		<b>64.5</b>	<b>70.6</b>		<b>71.0</b>	<b>75.7</b>	<b>71.6</b>	<b>83.3</b>	<b>80.7</b>		<b>69.6</b>		<b>78.6</b>	<b>70.4</b>		<b>79.4</b>		<b>80.8</b>
Show Coordinator	LESS PENALTIES		0.3	0.7		0.0	0.0	0.0	0.0	0.0		0.0		0.0	0.0		0.0		0.0
Tabulator	<b>FINAL SCORE</b>		<b>64.2</b>	<b>69.9</b>	<b>0.0</b>	<b>71.0</b>	<b>75.7</b>	<b>71.6</b>	<b>83.3</b>	<b>80.7</b>	<b>0.0</b>	<b>69.6</b>	<b>0.0</b>	<b>78.6</b>	<b>70.4</b>	<b>0.0</b>	<b>79.4</b>	<b>0.0</b>	<b>80.8</b>
	<b>PLACEMENT</b>		<b>2</b>	<b>1</b>		<b>5</b>	<b>3</b>	<b>4</b>	<b>1</b>	<b>2</b>		<b>1</b>		<b>1</b>	<b>2</b>		<b>1</b>		<b>1</b>





# TOURNAMENT INDOOR ASSOCIATION

## PERCUSSION ENSEMBLE RECAP

Host HIGHLAND REGIONAL

Date 4/21/2012

Chapter 1

UNIT

code

		WASHINGTON TOWNSHIP	APOQUINIMINK		WILLIAMSTOWN	COLLINGSWOOD		HATBORO- HORSHAM	HIGHLAND REGIONAL								
		SNP	SNP		SIP	SIP		SAP	SAP								
<b>VISUAL</b> Judge	Composition	70	84		88	85		94	90								
	Performance Quality	64	79		85	80		91	87								
	<b>TOTAL</b>	<b>13.40</b>	<b>16.30</b>		<b>17.30</b>	<b>16.50</b>		<b>18.50</b>	<b>17.70</b>								
<b>PERFORMANCE</b> <b>ANALYSIS</b> Judge	Composition	65	81		92	85		91	84								
	SUB-TOTAL Multiply by 0.15	9.75	12.15		13.80	12.75		13.65	12.60								
	Performance Quality	62	78		91	81		91	82								
	SUB-TOTAL Multiply by 0.25	15.50	19.50		22.75	20.25		22.75	20.50								
	<b>TOTAL</b>	<b>25.25</b>	<b>31.65</b>		<b>36.55</b>	<b>33.00</b>		<b>36.40</b>	<b>33.10</b>								
<b>GENERAL</b> <b>EFFECT</b> Judge	Music Effect	63	83		86	87		92	87								
	SUB-TOTAL Multiply by 0.20	12.60	16.60		17.20	17.40		18.40	17.40								
	Overall Effect	63	81		82	85		91	85								
	SUB-TOTAL Multiply by 0.20	12.60	16.20		16.40	17.00		18.20	17.00								
	<b>TOTAL</b>	<b>25.20</b>	<b>32.80</b>		<b>33.60</b>	<b>34.40</b>		<b>36.60</b>	<b>34.40</b>								
Chief Judge	SUB - TOTAL	<b>63.850</b>	<b>80.750</b>		<b>87.450</b>	<b>83.900</b>		<b>91.500</b>	<b>85.200</b>								
Show Coordinator	LESS PENALTIES	0.0	0.7		0.0	0.0		0.0	0.0								
Tabulator	FINAL SCORE	<b>63.850</b>	<b>80.050</b>	<b>0.000</b>	<b>87.450</b>	<b>83.900</b>	<b>0.000</b>	<b>91.500</b>	<b>85.200</b>	<b>0.000</b>	<b>0.000</b>	<b>0.000</b>	<b>0.000</b>	<b>0.000</b>	<b>0.000</b>	<b>0.000</b>	
	PLACEMENT	<b>2</b>	<b>1</b>		<b>1</b>	<b>2</b>		<b>1</b>	<b>2</b>								

